

Connecting to the Webex Suite Meeting

Contents

Connecting via Webex App	2
Connecting via Browser	4
Chrome	4
Edge	6
Manually changing from Desktop app to Web app	8
Technical Assistance	9



Connecting via Webex App

You will receive a joining link like below.

https://qa-events.webex.com/qa-events/j.php?MTID=mf59da6f2857328e099acb41e13f2d6cf

Paste this link into the browser, we would recommend using chrome.

If you are asked to install the Cisco app, please go ahead to ensure you have access to the full functions on the platform.

You should next receive the following pop-up box to join. Select Join as a guest.



Enter your name and email address.

	Get the Webes desktop app	Download
00		
Join as a guest		
(Display Name		- 15
Emol addrops		
Remember die		
webex wence		

This will enable the Next button, select.



The pop-up box will change to the following. You can turn on your webcam and test your audio at this stage.

Select Join meeting.

		Connection Test			
		8			
		Audio: Use computer for audio	e		
		Aute 🕞 🕲 Start video 🗸 🖉 Join meeting			
				_	
Q Microph	one		>	<	



Note: you may need to allow Webex to use your webcam and microphones



Once you have tested the audio, Select Join meeting.



Connecting via Browser

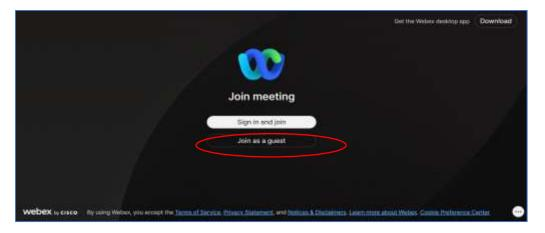
Chrome

Click on joining link or copy and paste into Browser.

You should see the following screen, click on Join from your browser.

webex	to Q
Click Open Wet	bex on the prompt.
If the prompt doesn't appen	ir, click Launch meeting instead.
Char	ch meeting
	ate? Countrad It man
Ward to part without allowing	Total Carl And Lines and Antones

The following pop up box should appear, select Join as a guest



Enter your name and email address.

	Get the Webes desktop app	Download
Join as a quest		2
Erhal addross		je se
Remember me		
C New S		
webex 10, cisco		0

This will enable the Next button, select.



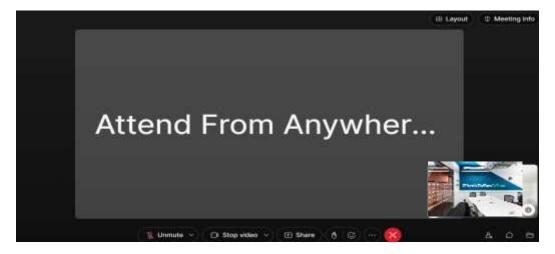
	Get the Webex desktop app Download
000	
Join as a guest	
Natalia	
n.ngqa.com	
Remember me	
Next	
webex to cisco	•

The pop-up box will change to the following. You can turn on your webcam and test your audio at this stage.

Select Join meeting.

< Back			
	Connection Test		
	8		
	 Audio: Use computer for audio 	æ	
	Mute V Start video V Join meetin		

You will be connected to the session.





Edge

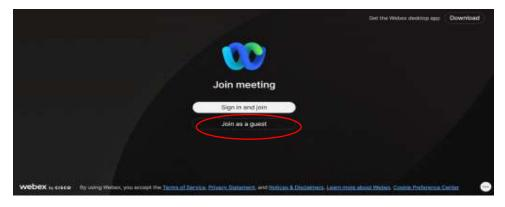
Click on joining link or copy and paste into Browser.

You should see the following screen, click cancel in the drop-down box.

Select Join from your browser.

() ()	This sits is trying to open Webex. High://se is an investigation ment to open the application Upon	• •
	Click Open Webex on the prompt	
	Institute Institut (Device Comp	>

The following pop-up box should appear, select Join as a guest



Enter your name and email address.

		Get the Weber dealing app	Download
-2	00		
	Join as a guest		
	Display nonis		11
	Email address		1
	Bernember me		
	webex average		•

This will enable the Next button, select.



	Get the Webox desktop app Download
00	
Join as a guest	
Natale ×	
B Remainiber me	
Next	
webex in cisco	•

The pop-up box will change to the following. You can turn on your webcam and test your audio at this stage.

Select Join meeting.

< Back	
Connection Test	
8	
Audio: Use computer for audio	
👔 Mute 🗸 🐚 Start video 🗸 🚺 Join meeting	

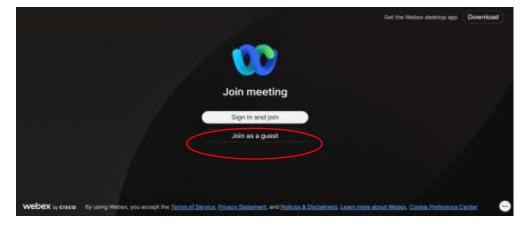


Manually changing from Desktop app to Web app

On the main page with session information (this should populate within the original browser page liked pasted into or opened in)

Select the arrow within the Join Meeting box. Back to List Join Meeting **Connection Test** (4) Attend From Anywhere 025 0 11:45 AM - 12:45 PM Thursday, June 6, 2024 (UTC+01:00) Dublin, Edinburgh, Lisbon, London Select Use web app. Click on the Join Meeting. -Back to List Join Meeting **Connection Test** $(\bar{\mathbf{x}})$ Attend From Anywhere 025 🔹 11:45 AM - 12:45 PM Thursday, June 6, 2024 Use desktop app (UTC+01:00) Dublin, Edinburgh, Lisbon, London Use web app

The following pop-up box should appear, select Join as a guest.





Enter your name and email address.

	Out the Weben desktop app	Download
00		
Join as a guest		- 3
Display roome		10
		- P
E Remember me		<u> </u>
webex ty cisco		•

This will enable the Next button, select.

	Get the Webex dealthip app	Download
Join as a guest		
Natalia Natalia		
n.n@qa.com		
Next		
		_
webex by cisco		•

The pop-up box will change to the following. You can turn on your webcam and test your audio at this stage.

Select Join meeting.

C Back			
	Connection Test		
	87		
	Q Audio: Use computer for audio	#	
	Mute ~ (S: Start video ~ Jain meeting		

Technical Assistance

For technical assistance please contact the Virtual Support Team via Live Chat